Canonbury Home Learning

Year 5 Maths

Steppingstone activity



Summer week 5 Lesson 1 – 18.05.20

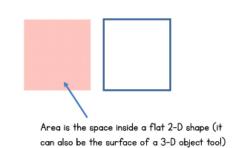
LO: To calculate the area of rectangles.

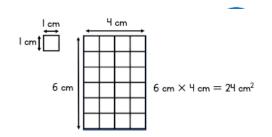
Success Criteria:

- 1. First find the width of your rectangle.
- 2. Now find the length of the rectangle
- 3. Now calculate length x width
- 4. Remember your units for area are cm

<u>Model</u>

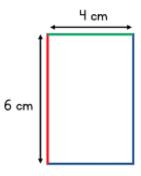
Area of rectangles





What is the area of the rectangle?

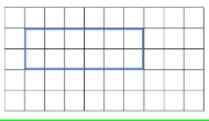
The area of the rectangle is 24 cm²




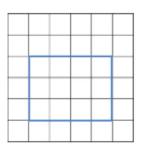
The formula for the area of a rectangle

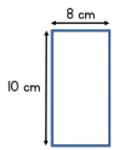
Length
$$\times$$
 Width $=$ Area
$$6 \text{ cm} \times 4 \text{ cm} = 24 \text{ cm}^2$$

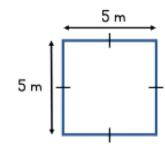
Now find these areas:











Make up some of your own.

Canonbury Home Learning



Year 5 Maths

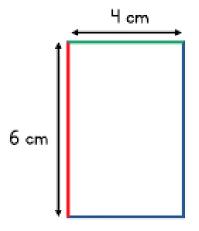
Summer week 5 Lesson 1 – 18.05.20

LO: To calculate the area of rectangles.

Success Criteria:

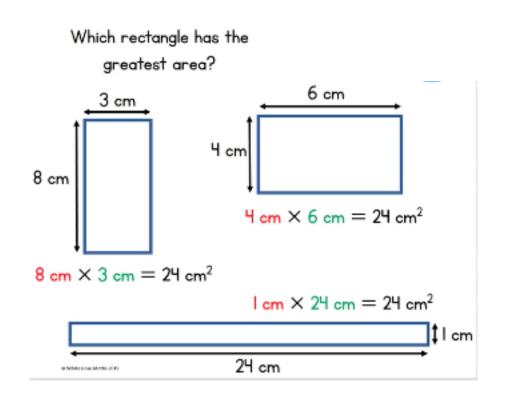
- 1. First find the width of your rectangle.
- 2. Now find the length of the rectangle
- 3. Now calculate length x width
- 4. Remember your units for area are cm

Model:



The formula for the area of a rectangle

Length
$$\times$$
 Width $=$ Area
$$6 \text{ cm} \times 4 \text{ cm} = 24 \text{ cm}^2$$



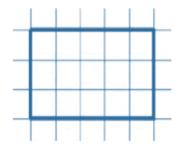


Year 5 Maths

Summer week 5 Lesson 1 – 19.05.20

What is the area of this shape if:

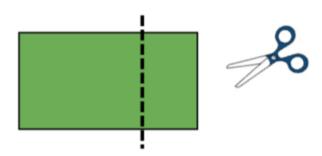
- each square is 2 cm in length?
- each square is 3.5 cm in length?



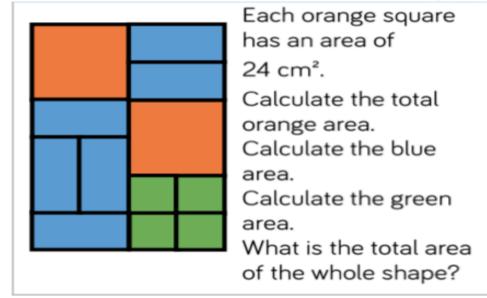


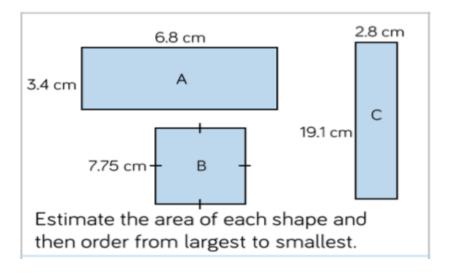
If you cut off a piece from a shape, you reduce its area and perimeter.

Draw 2 examples to prove your thinking.









Mo buys a house with a small back garden, which has an area of 12 m^2 .

His house lies in a row of terraces, all identical.

If there are 15 terraced houses altogether, what is the total area of the garden space?