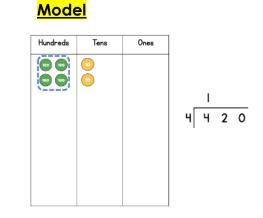
Canonbury Home Learning <u>Year 5 Maths</u> <u>Steppingstone activity</u>

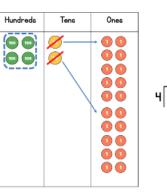
<u>Summer week 4 Lesson 2 – 12.05.20</u>

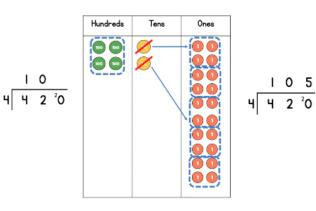
LO: To divide with remainders

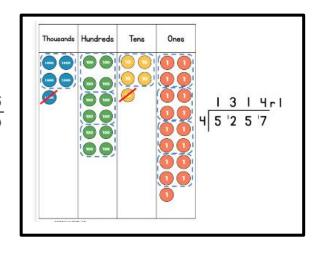
Success Criteria:

- 1. First look at the hundreds and move up the columns.
- 2. If you have any left over after dividing, carry over to the next place value column
- 3. Any amount left over at the end is your remainder see last image.









Now complete these divisions:

| | 2 | 5 5 | 3 | | r | 2 |
|---|---|------------------|---|---|---|---|
| 3 | 7 | <mark>۱</mark> 5 | 9 | 5 | | |
| | | | | | | |

| | 2 | l | 4 | | ٢ | 3 |
|---|---|---|---|---|---|---|
| 4 | 8 | 5 | 6 | 7 | | |
| | | | | | | |

| | | З | 1 | 2 | ٢ | 2 |
|---|---|---|---|---|---|---|
| 5 | 6 | 5 | 6 | 2 | | 2 |
| | | | | | | |

| | | 3 | Ļ | | 1 | 2 |
|---|---|---|---|---|---|---|
| 3 | 3 | 9 | 3 | 5 | | |
| | | | | | | |





Canonbury Home Learning Year 5 Maths

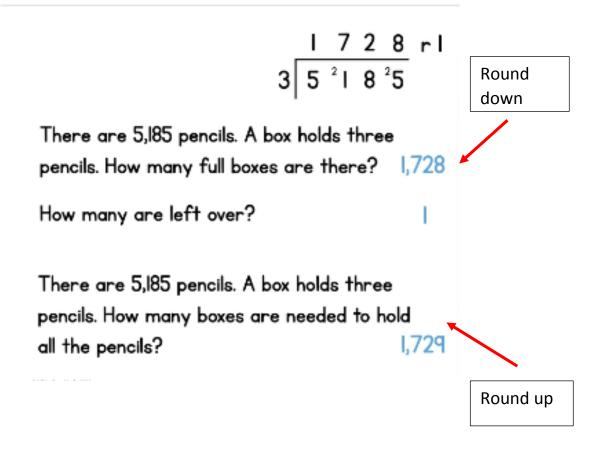
<u>Summer week 4 Lesson 2 – 12.05.20</u>

LO: To divide with remainders

Success Criteria:

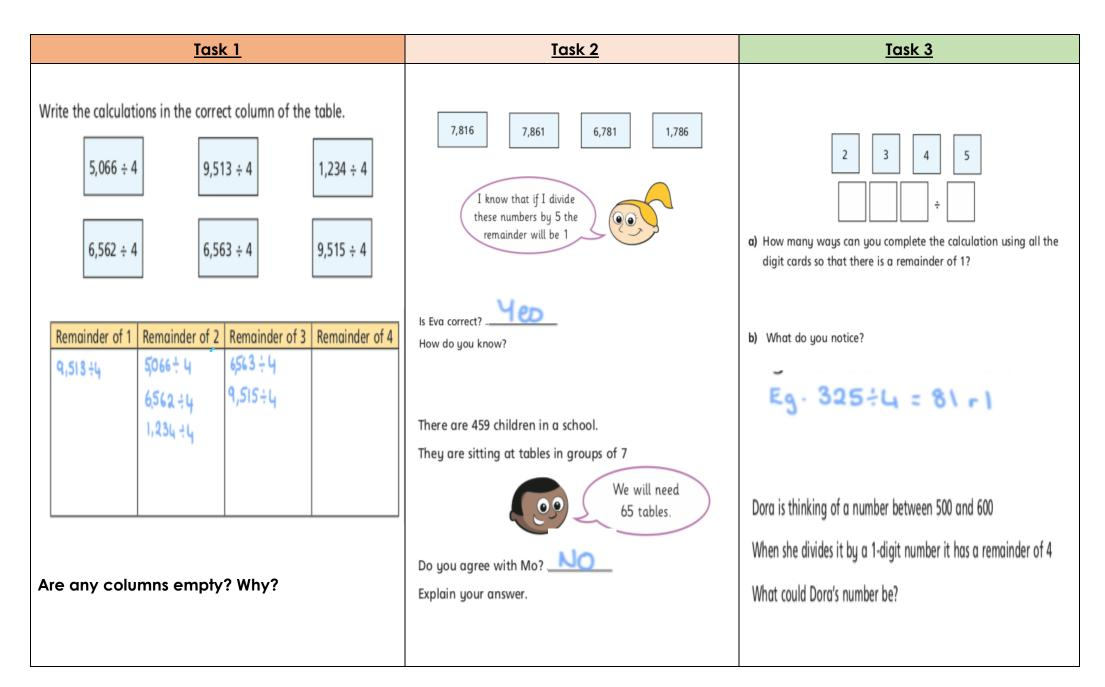
| First look at the hundreds and move up the columns. | |
|--|--|
| 2. If you have any left over after dividing, carry over to the next place value column | |
| 3. Any amount left over at the end is your remainder – see last image. | |

<u>Model:</u>





Canonbury Home Learning <u>Year 5 Maths</u> <u>Summer week 4 Lesson 2 – 12.05.20</u>



Canonbury Home Learning

