
Canonbury Home Learning

Year 5 Writing

Lesson 2

LO: To write a setting description of the London Eye and surrounding area

CANONBURY PRIMARY SCHOOL



Task:

Yesterday you read the first few pages of chapter 6.

Re-read this chapter up to page 47. Your task is to write a setting description from Salim's point of view <u>as he waits in the queue</u> to get on the ride.

To learn a bot more about the surrounding areas what the below video links or research the surrounding areas of the London Eye. You could use Google maps and the walking stick man to help you. https://www.youtube.com/watch?v=pkSUuBugQOo or https://www.youtube.com/watch?v=DIB_vr-txEs

Success Criteria:

- 1. Re-read chapter 6 up to page 47.
- 2. Think about what Salim sees <u>on his way</u> to the London Eye. What attractions are there? (Please look at the map below.)
- 3. Search through the text to find clues of what Salim sees.
- 4. Describe the setting and surrounding areas from Salim's point of view.







E.g.

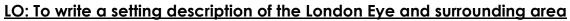
As I walked along the busy roads near Embankment station, the sound of excited tourists reached my ears. The anticipation of going on a tall structure was causing a flutter in the pit of my stomach.

Word bank:

<u>Subordinate clauses</u>	<u>Adjectives</u>	<u>Nouns</u>
Getting closer to the tall structure,	bustling tourists	London Eye
	tallest structure	River Thames
Walking past excited tourists,	sweeping views	South bank
	tourist attraction	Big Ben
Up ahead in the queue,	congested	Embankment station
	busy	Houses of Parliament
Surrounding the London Eye	lively	Golden Jubilee bridges
,		

Year 5 Writing

Lesson 2










Task:

Yesterday you read the first few pages of chapter 6. Re-read this chapter up to page 47.

You will be writing a simple setting description about the London Eye and the things surrounding the area. Your setting description should be from Salim's point of view as <u>he waits in the queue</u> to get on the ride.

Use the links to learn more about the monuments and surrounding areas of the London Eye. https://www.youtube.com/watch?v=pkSUuBugQOo or https://www.youtube.com/watch?v=DIB_vr-txEs

Draw an image of the surrounding area near the London Eye. Label this with simple descriptions what Salim may see, feel or hear.



<u>Subordinate clauses</u>	<u>Adjectives</u>	<u>Nouns</u>
Getting closer to the tall structure,	bustling tourists	London Eye
	tallest structure	River Thames
Walking past excited tourists,	sweeping views	South bank
	tourist attraction	Big Ben
Up ahead in the queue,	congested	Embankment station
	busy	Houses of Parliament
Surrounding the London Eye	lively	Golden Jubilee bridges

^{*}Please look at the map below to see what is nearby the London Eye.



