

Year 5 Maths

Steppingstone activity



Week 3 Lesson 4 - 23.04.20

LO: To recognise and understand thousandths

Success Criteria:

- 1. Look at the number given and say it out loud.
- 2. Decide how many wholes you have.
- 3. Now decide how many tenths you have.
- 4. Next look at the hundredths.
- 5. Finally decide how many thousandths you have.


Model

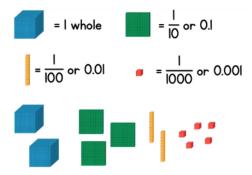




1000 = 10

Here is a thousand square.






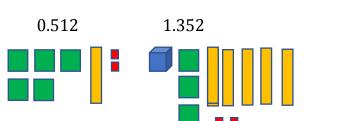
Now you try these:

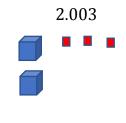
What decimals are represented?

 $\frac{10}{1000} = \frac{1}{100}$

Now represent each of these numbers using base 10:







Canonbury Home Learning

Year 5 Maths

Week 3 Lesson 4 - 23.04.20

LO: To recognise and understand thousandths

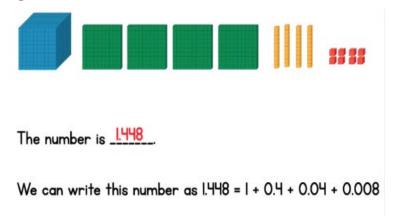
Success Criteria:

- 1. Look at the number given and say it out loud.
- 2. Decide how many wholes you have.
- 3. Now decide how many tenths you have.
- 4. Next look at the hundredths.
- 5. Finally decide how many thousandths you have.

You are going to practise working with thousandths!

Model:

What fraction of the square has been shaded? Write this fraction as a decimal.





Mo wants to represent the number 4.013 on the place value grid.

Ones	Tenths	Hundredths	Thousandths
00		001	0001
4	0	-	3



Canonbury Home Learning

Year 5 Maths

Main activity Week 3 Lesson 4 – 23.04.20

LO: To recognise and understand thousandths

Write the numbers represented by the place value charts.




Ones	Tenths	Hundredths	Thousandths
000	000		0.001 0.001 0.001 0.001 0.001 0.001

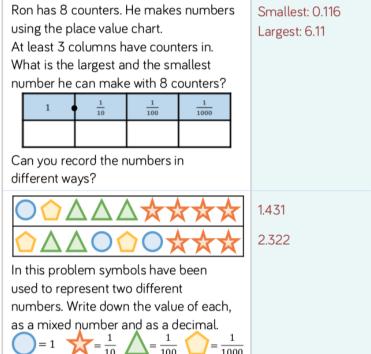
4.276

b)

Ones	Tenths	Hundredths	Thousandths
	000		0.001 (0.001

0.504





Represent these numbers on a place value chart.

- a) 1.372
- **b)** 0.091
- c) 3.542