Canonbury Home Learning

Year 3 Maths

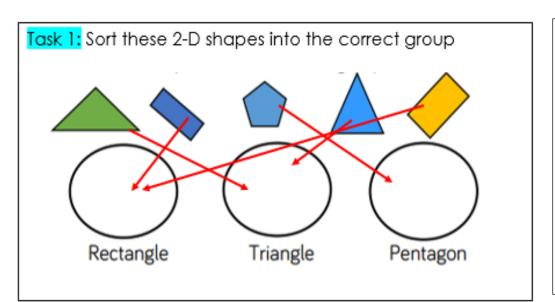
Steppingstone activity

Lesson 23

LO: To sort 2D shapes ANSWERS





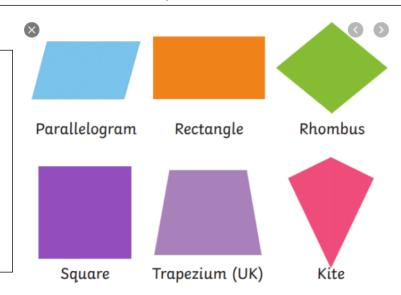


Task 2: Use the shape pictures at the top of the page or use the objects from your 2D shape hunt.

Which shapes could belong to each group?

4 sides	Not 4 sides
Square	Circle
Rectangle	Triangle
Rhombus	Pentagon
Parallelogram	Hexagon
Kite	Octagon
Trapezium	

Don't worry if you didn't name these 4 sided shapes – they are new names, but why not learn them now?!



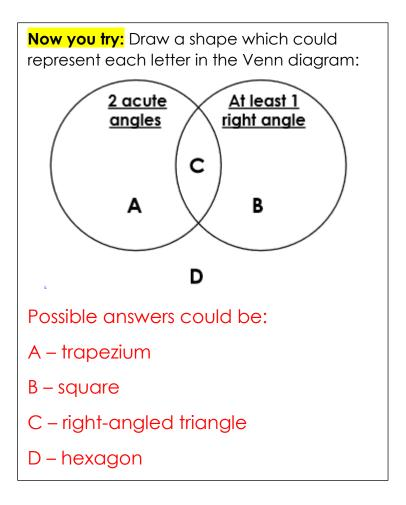
Canonbury Home Learning

Year 3 Maths

Lesson 23 ANSWERS

LO: To recognise and describe 2D shapes

Success Criteria:





Year 3 Maths - Main activity ANSWERS

Complete at least 2 columns, more if you can!

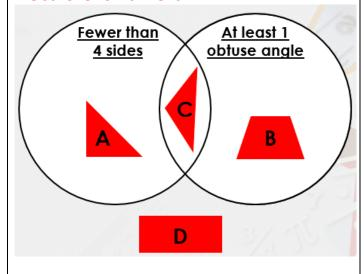
Task 1



Practice

Draw a shape which could represent each letter in the Venn diagram below:

Possible answers



Practice

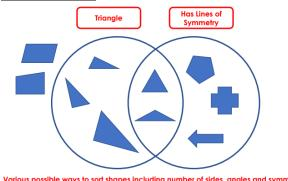
Draw at least one shape in each section of the diagram:

Task 2

Possible answers

	At least one right angle	No right angles
4 sided		
Not 4 sided		

<u>Reasoning</u>



Task 3

Always, sometimes, never?

Quadrilaterals do not have acute angles.

Sometimes because some quadrilaterals have acute angles such as trapeziums or parallelograms. However some quadrilaterals do not have acute angles such as squares and rectangles.

